

RoboBEER:

A robot made with LEGO components that showed to be not a toy when analysing beer quality parameters based on foamability using computer vision algorithms.

<u>Claudia Gonzalez Viejo</u>, Sigfredo Fuentes, Kate Howell, Damir Torrico and Frank Dunshea

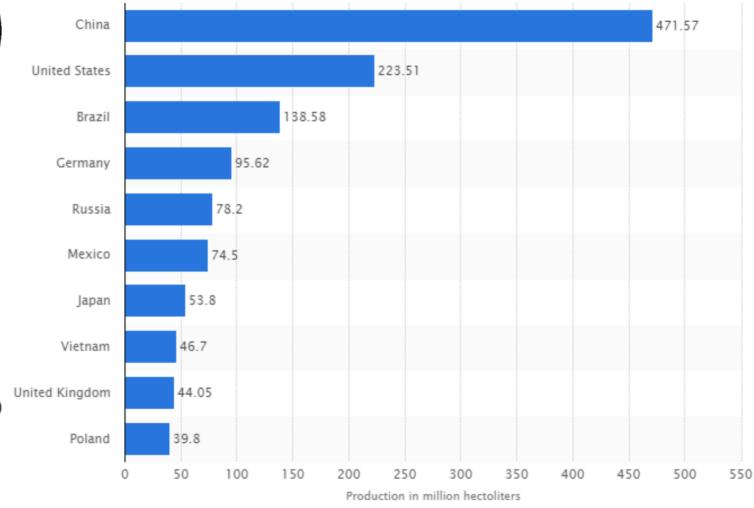
School of Agriculture and Food, Faculty of Veterinary and Agricultural Sciences, The University of Melbourne, Parkville, VIC 3055, Australia



Background



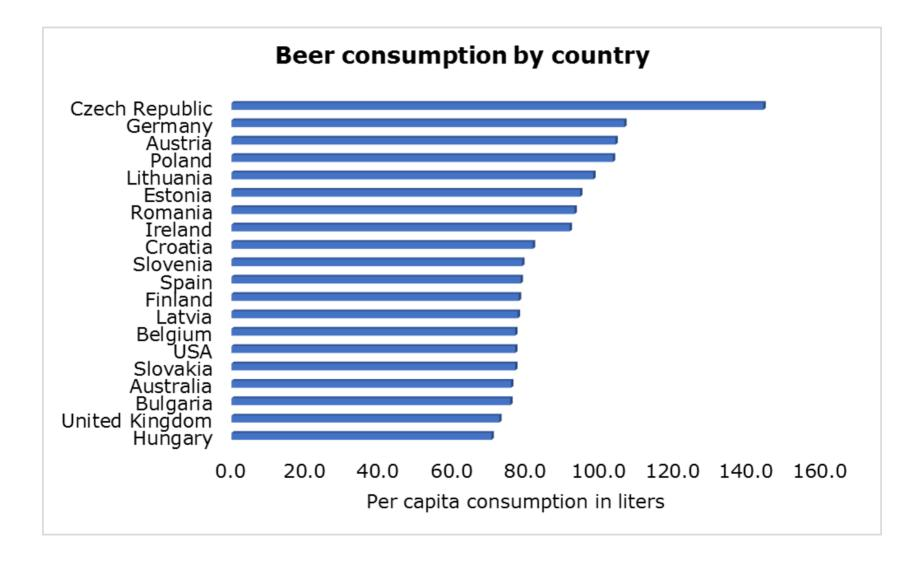
Top producing countries



(Euromonitor-International 2015, Euromonitor-International 2016, Statista 2015)



Background






Problem / Application

- Beer quality defined by:
 - Foamability
 - Foam stability
 - Foam texture (bubble size)
 - Colour
 - Alcohol content
 - Flavours and taste
 - Aromas
 - Mouthfeel
- Current methods to assess foam:
 - Time-consuming
 - Measure one or two parameters
 - Manual pouring








- Uniformity in measurement conditions
- Beer quality assessment:
 - Colour and foam-related parameters
 - Sealability
 - Prediction of intensity levels of sensory descriptors
 - Classification per type of fermentation



Approach used to solve the problem

- Robotic pourer prototype:
 - Lego® blocks
 - Lego® Servo motors
 - Open source sensors (temperature, alcohol and CO₂)
 - Arduino® boards
 - iPhone 5S



- Data processing:
 - Computer vision algorithms Matlab®
 - Machine learning algorithms Matlab Neural Network Toolbox[™] 7

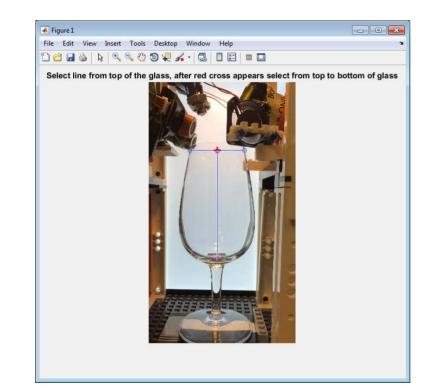


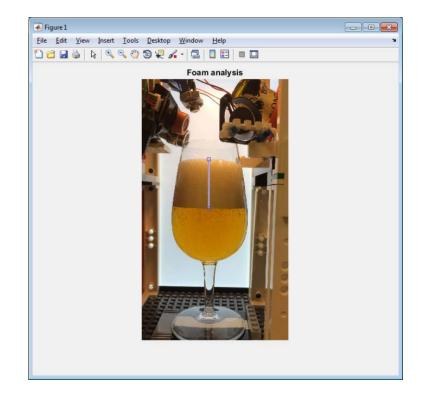
- Open source sensors:
 - CO2, alcohol gas release, temperature
- Computer vision algorithms to assess:
 - Colour (RGB and CieLab)
 - Maximum volume of foam (MaxVol)
 - Total lifetime of foam (TLTF)
 - Lifetime of foam (LTF)
 - Foam Drainage (FDrain)
 - Bubble size distribution (small, medium and large)



MILLIC UKONI

Use of Matlab







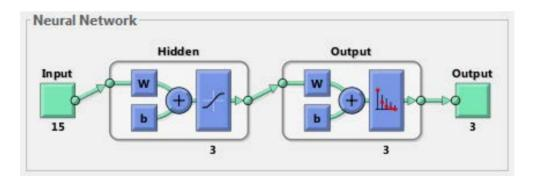
Use of Matlab



https://www.youtube.com/watch?v=sN37HkpcjhA



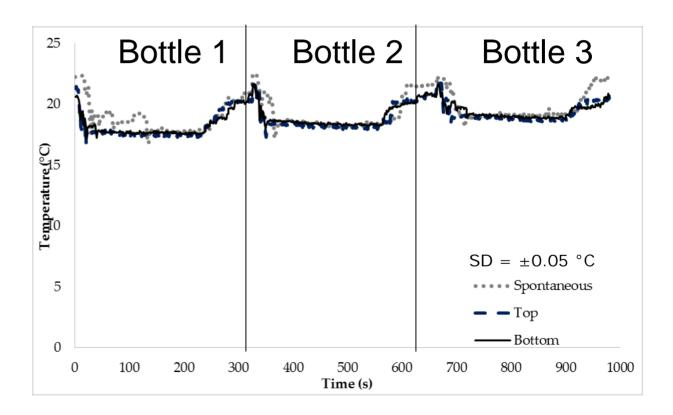
- Matlab® code to analyse results using principal component analysis (PCA) and cluster analysis
- Machine learning using Matlab Neural Network Toolbox[™] 7 for pattern recognition and regression





Results – Temperature

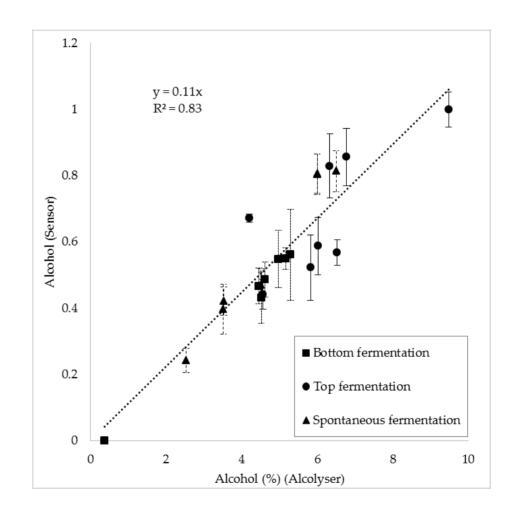






Results – Alcohol







Results – CO₂

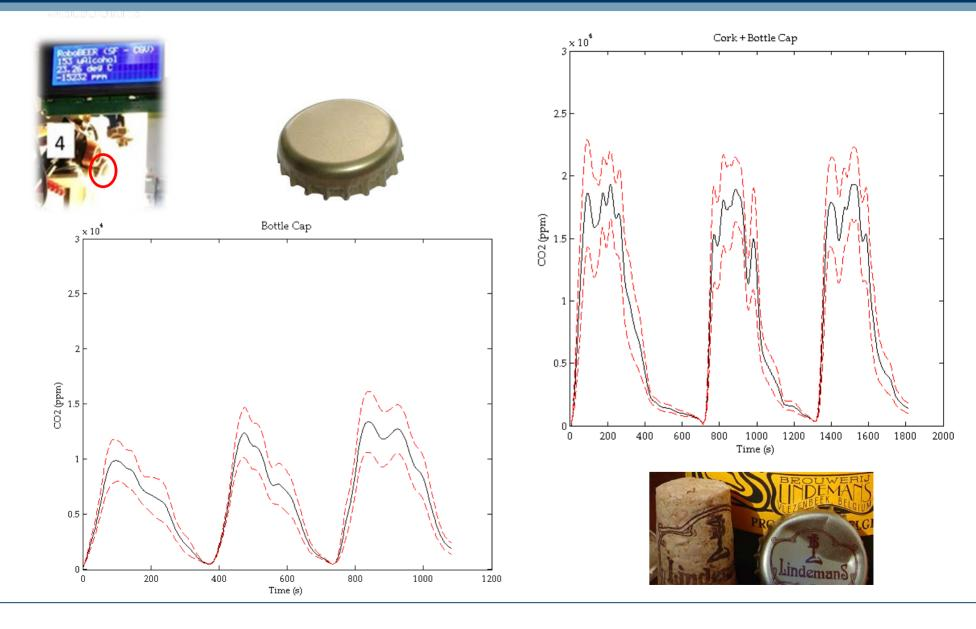
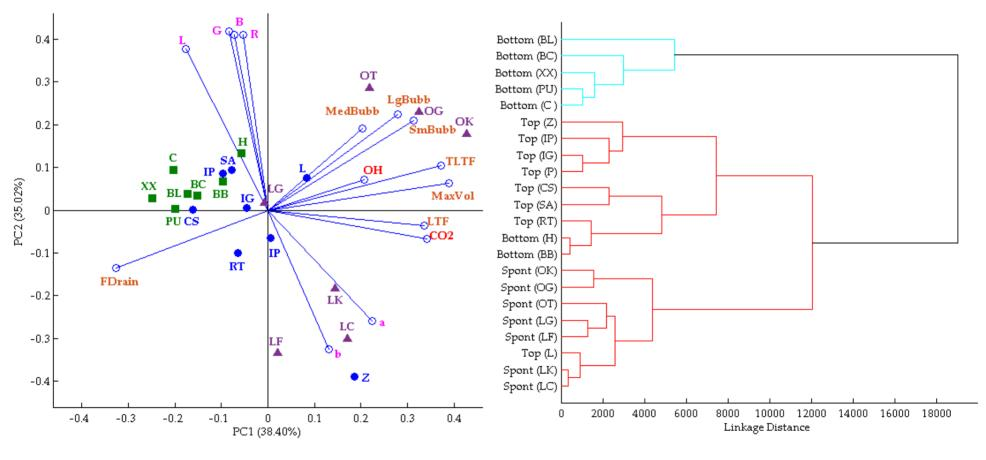


Image source: http://www.dailybeerreview.com/2012/03/



Results – PCA and Cluster

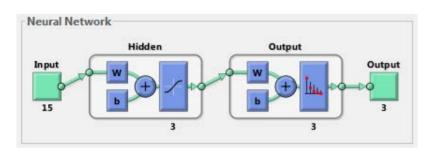


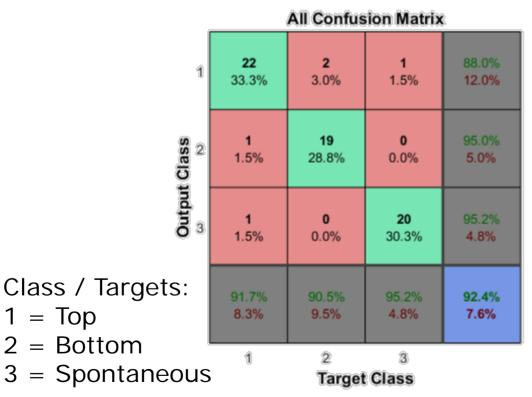


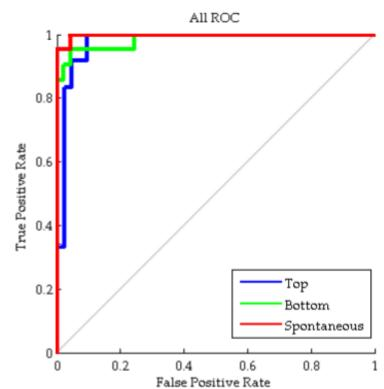
1

2

Results – ANN Pattern Recognition

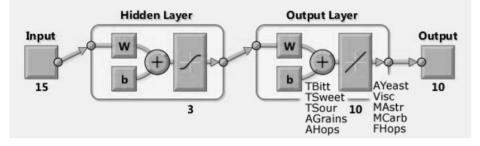






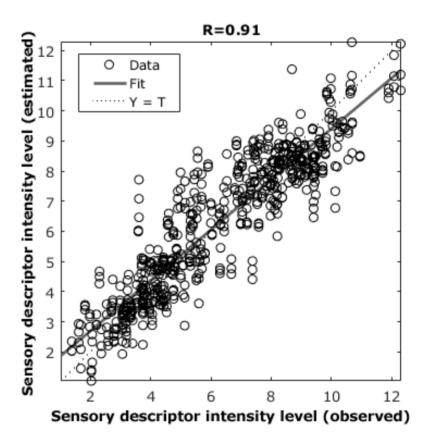


Results – ANN Regression



Intensity of sensory descriptors:

- Bitterness
- Sweetness
- Sourness
- Aroma grains
- Aroma hops
- Aroma yeast
- Viscosity
- Astringency
- Carbonation mouthfeel
- Flavour hops





- Use of RoboBEER, computer vision and machine learning algorithms: cost effective and rapid tool to assess foamability
- Accessible tool for industry. Quality assurance of beer and packaging at the end of production line.
- ANN highly accurate model for beer classification using RoboBEER
- ANN regression high correlation for prediction of intensity levels of sensory descriptors



References

- Gonzalez Viejo, C., Fuentes, S., Li, G., Collmann, R., Condé, B. and Torrico, D., 2016. Development of a robotic pourer constructed with ubiquitous materials, open hardware and sensors to assess beer foam quality using computer vision and pattern recognition algorithms: RoboBEER. *Food Research International*, *89*, pp.504-513.
- Bamforth, C., Russell, I., & Stewart, G. (2011). *Beer: A Quality Perspective*: Elsevier Science.
- Cooper, D. J., Husband, F. A., Mills, E. N. C., & Wilde, P. J. (2002). Role of Beer Lipid-Binding Proteins in Preventing Lipid Destabilization of Foam. *Journal of Agricultural and Food Chemistry*, *50*(26), 7645-7650, doi:10.1021/jf0203996.
- Euromonitor-International (2015). Beer in Australia. (pp. 15): Euromonitor International.
- Euromonitor-International (2016). Statistics Alcoholic Drinks. <u>http://www.portal.euromonitor.com.ezp.lib.unimelb.edu.au/portal/statistics/tab.</u> Accessed 26 April 2016.
- Euromonitor-International (2017). Alcoholic Drinks: Euromonitor from trade sources/national statistics. <u>http://www.portal.euromonitor.com.ezp.lib.unimelb.edu.au/portal/statistics/tab.</u> Accessed 20 April 2017.
- Ferreira, I. M. P. L. V. O., Jorge, K., Nogueira, L. C., Silva, F., & Trugo, L. C. (2005). Effects of the Combination of Hydrophobic Polypeptides, Iso-a Acids, and Maltooligosaccharides on Beer Foam Stability. *Journal of Agricultural and Food Chemistry*, 53(12), 4976-4981, doi:10.1021/jf047796w.
- Statista. (2015). Leading 10 countries in worldwide beer production in 2015 (in million hectoliters). <u>https://www.statista.com/statistics/270269/leading-10-countries-in-worldwi</u> <u>de-beer-production/</u> Accessed 23 April 2017



MELBOURNE

© Copyright The University of Melbourne 2011